

22-23 Climate Survey for Students

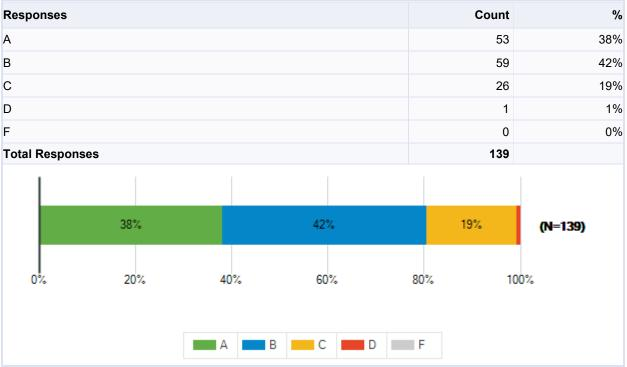
Survey Results

Hubenak Elementary

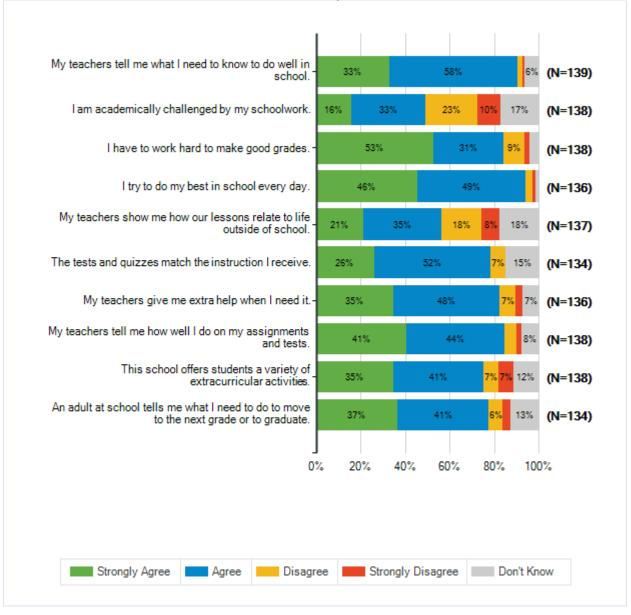
Lamar Consolidated ISD February 1 - March 21, 2023



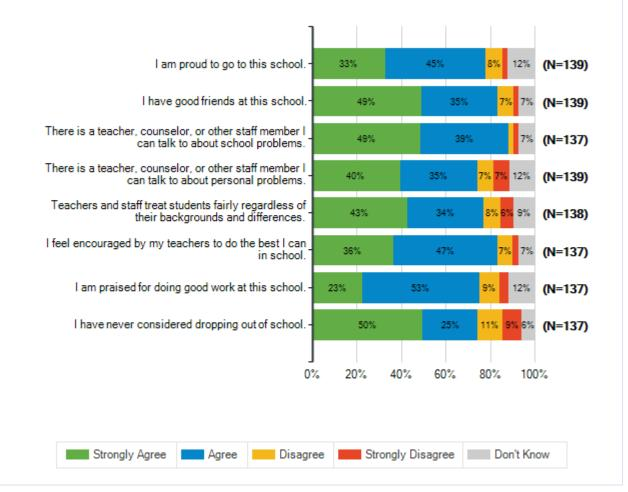
Students receive grades of A, B, C, D or F to report the quality of their work. What grade would you give the overall quality of the education at your school? On this scale, A represents outstanding, C is average and F is failing.



&n	ıbsp						
Hc	w strongly do you agree or d	lisagree wit	h each of th	e following sta	atements?		
		Strongly Agree	Agree	Disagree	Strongly Disagree	Don't Know	Total Responses
	My teachers tell me what I	46	80	3	1	9	
(a)	need to know to do well in school.	33%	58%	2%	1%	6%	139
	I am acadomically shallonged	22	46	32	14	24	
b)	I am academically challenged by my schoolwork.	16%	33%	23%	10%	17%	138
		73	43	13	3	6	
c)	I have to work hard to make good grades.	53%	31%	9%	2%	4%	138
		62	66	4	2	2	
d)	I try to do my best in school every day.	46%	49%	3%	1%	1%	136
	My teachers show me how	29	48	25	11	24	
e)	our lessons relate to life outside of school.	21%	35%	18%	8%	18%	137
	The tests and misses wetch	35	70	9	0	20	
f)	The tests and quizzes match the instruction I receive.	26%	52%	7%	0%	15%	134
		47	65	10	4	10	
g)	My teachers give me extra help when I need it.	35%	48%	7%	3%	7%	136
	My teachers tell me how well	56	61	7	3	11	
h)	I do on my assignments and tests.	41%	44%	5%	2%	8%	138
	This school offers students a	48	56	9	9	16	
i)	variety of extracurricular activities.	35%	41%	7%	7%	12%	138
	An adult at school tells me	49	55	8	5	17	
(j)	what I need to do to move to the next grade or to graduate.	37%	41%	6%	4%	13%	134



&n	ıbsp						
Но	ow strongly do you agree or d	lisagree wit	h each of th	e following st	atements?		
		Strongly Agree	Agree	Disagree	Strongly Disagree	Don't Know	Total Responses
	I am proud to go to this	46	62	11	3	17	
(a)	school.	33%	45%	8%	2%	12%	139
	I have good friends at this	68	48	10	3	10	
(b)	school.	49%	35%	7%	2%	7%	139
	There is a teacher, counselor,	67	54	3	3	10	
(c)	or other staff member I can talk to about school problems.	49%	39%	2%	2%	7%	137
	There is a teacher, counselor, or other staff member I can	55	48	10	10	16	
(d)	talk to about personal problems.	40%	35%	7%	7%	12%	139
	Teachers and staff treat students fairly regardless of	59	47	11	8	13	
(e)	their backgrounds and differences.	43%	34%	8%	6%	9%	138
	I feel encouraged by my	50	64	9	4	10	
(f)	teachers to do the best I can in school.	36%	47%	7%	3%	7%	137
	Lam praised for doing good	31	72	12	6	16	
(g)	I am praised for doing good work at this school.	23%	53%	9%	4%	12%	137
	I have never equidered	68	34	15	12	8	
(h)	I have never considered dropping out of school.	50%	25%	11%	9%	6%	137

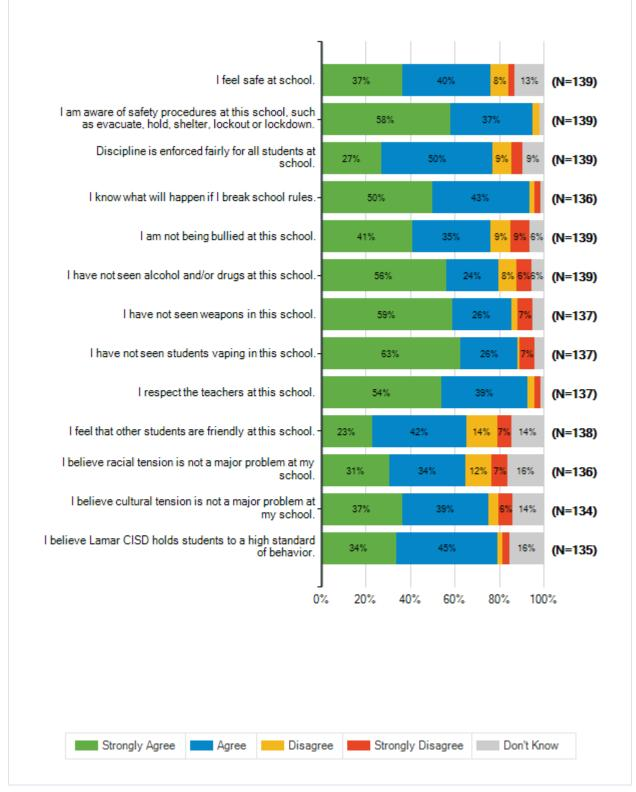


	w strongly do you agree or d	ilougice mit		, ionowing ou			
		Strongly Agree	Agree	Disagree	Strongly Disagree	Don't Know	Total Response
	I receive support that	28	68	7	5	30	
(a)	addresses my individual needs.	20%	49%	5%	4%	22%	138
	I receive the support I need to	49	59	8	3	19	
b)	prepare for the next grade level/life after high school.	36%	43%	6%	2%	14%	138
		39	71	10	2	15	
(c)	My teacher(s) is/are available when needed.	28%	52%	7%	1%	11%	137
		30	53	23	11	21	
(d)	I adapt to changes easily.	22%	38%	17%	8%	15%	138
		23	43	33	15	22	
(e)	I handle frustrations well.	17%	32%	24%	11%	16%	136
	I can complete all my	31	70	14	7	15	
(f)	assignments in a timely manner.	23%	51%	10%	5%	11%	137
	I receive support that addres	-		20%	49%	22%	N=138)
	I receive the support I ne grade le	ed to prepare evel/life after l	for the next high school.	36%	43%	<mark>6%</mark> 14% (N=138)
	My teacher(s) is/ar	e available w	hen needed	28%	52%	<mark>7%</mark> 11%	N=137)
	1	adapt to cha	nges easily	22%	38% 17'	% <mark>8%</mark> 15%	N=138)
		l handle frust	rations well	17% 32%	24%		N=136)
	I can complete all my assign	ments in a tim	ely manner	23%	51%	10% 11%	N=137)
			0%	s 20% 4	40% 60%	80% 100%	

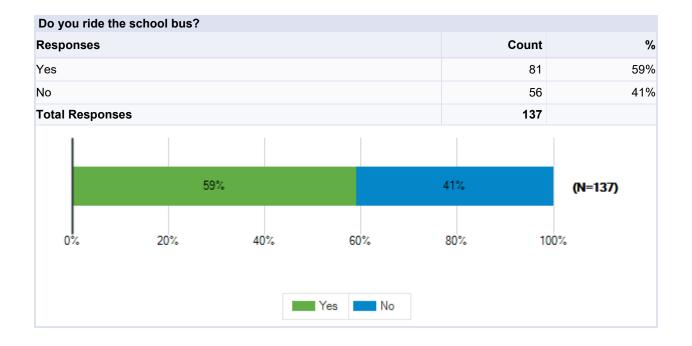
&n	bsp						
Но	w strongly do you agree or d	lisagree with	n each of th	e following st	atements?		
		Strongly Agree	Agree	Disagree	Strongly Disagree	Don't Know	Total Responses
	A principal, teacher, guidance counselor, or college & career facilitator has given me advice on how to apply for scholarships.	0	0	0	0	0	
(a)		0%	0%	0%	0%	0%	0
	A principal, teacher, guidance counselor, or college & career facilitator has given	0	0	0	0	0	
b)		0%	0%	0%	0%	0%	0
	A principal, teacher, guidance counselor, or college &	0	0	0	0	0	
(c)	career facilitator has explored post-high school career and education paths with me.	0%	0%	0%	0%	0%	0
	т	nere were r	o respon	ses to this q	uestion.		
		lere were i	lo respons	ses to this q	uestion.		

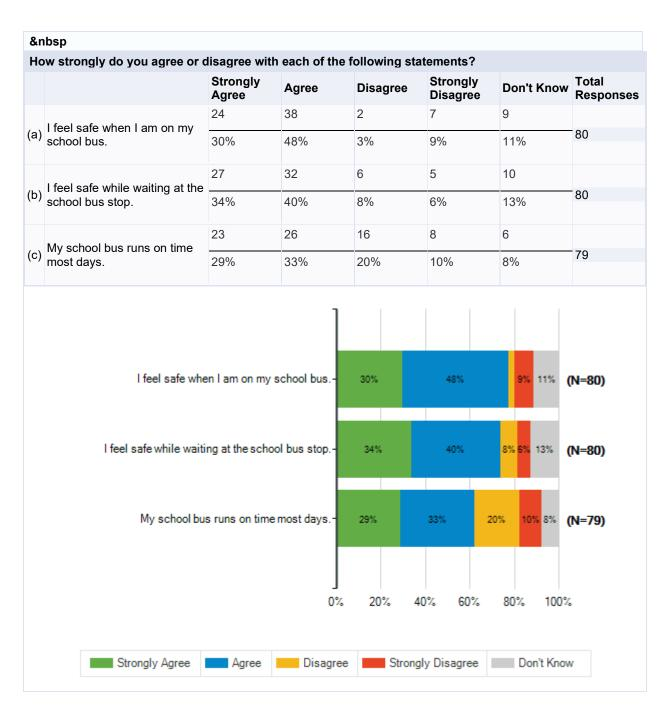
	w strongly do you agree or o	lisagree wit	h each of the	e following sta	atements?		
		Strongly Agree	Agree	Disagree	Strongly Disagree	Don't Know	Total Response
		71	57	5	1	5	
(a)	My parents/guardians ask me about my day at school.	51%	41%	4%	1%	4%	139
	My parents/guardians	25	68	19	13	14	
b)	participate in school activities with me.	18%	49%	14%	9%	10%	139
	My parents/guardians communicate with my	46	55	6	1	30	
(c)	teachers about how I am doing in school.	33%	40%	4%	1%	22%	138
	My parents/guardians or other family members help	71	54	4	5	4	
(d)	me with my homework if I ask.	51%	39%	39% 3%		3%	138
	My parents/guardians ask m	e about my da	ay at school	51%	4	1% (N=139)
	My parents/guardians ask m My parents/guardians parti	-		51%			N=139) N=139)
	My parents/guardians parti My parents/guardians comm	cipate in scho	ool activities with me.			14% 9% 10% (-
	My parents/guardians parti My parents/guardians comm about My parents/guardians or other	cipate in scho nunicate with r how I am doin	ool activities with me. my teachers g in school. ers help me	18%	49%	14% 9% 10% (22% (N=139)
	My parents/guardians parti My parents/guardians comm about My parents/guardians or other	cipate in scho nunicate with r how I am doin family memb	ool activities with me. my teachers g in school. ers help me	18% 33% 51%	49%	14% 9% 10% (22% (N=139) N=138) N=138)

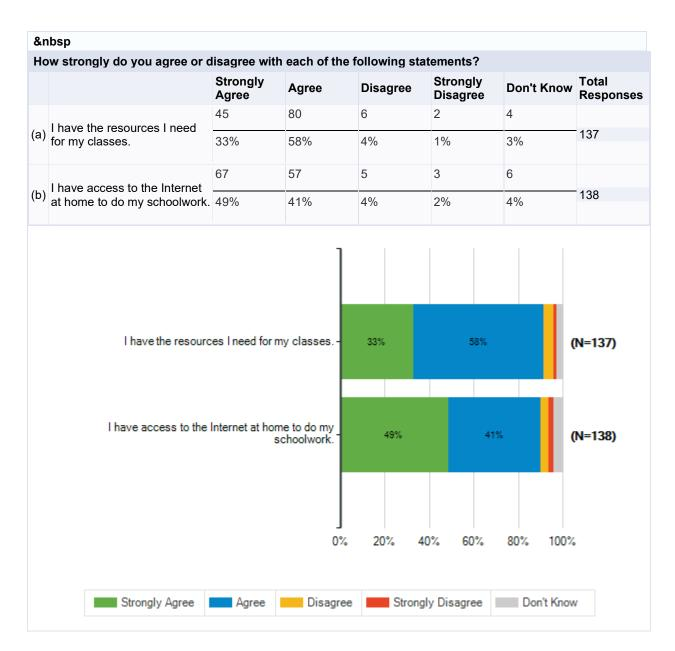
		Strongly Agree	Agree	Disagree	Strongly Disagree	Don't Know	Total Responses
		51	55	11	4	18	-
(a)	I feel safe at school.	37%	40%	8%	3%	13%	139
	I am aware of safety procedures at this school,	81	51	4	0	3	
(b)	such as evacuate, hold, shelter, lockout or lockdown.	58%	37%	3%	0%	2%	139
		38	69	12	7	13	
(c)	Discipline is enforced fairly for all students at school.	27%	50%	9%	5%	9%	139
	I know what will happen if I	68	59	3	4	2	
(d)	break school rules.	50%	43%	2%	3%	1%	136
	I am not being bullied at this	57	49	12	12	9	
(e)	school.	41%	35%	9%	9%	6%	139
	I have not seen alcohol	78	33	11	9	8	
(f)	and/or drugs at this school.	56%	24%	8%	6%	6%	139
	I have not seen weapons in	81	36	4	9	7	
(g)	this school.	59%	26%	3%	7%	5%	137
	I have not seen students	86	35	1	9	6	
h)	vaping in this school.	63%	26%	1%	7%	4%	137
	I receive the teachers of this	74	53	4	4	2	
(i)	I respect the teachers at this school.	54%	39%	3%	3%	1%	137
		32	58	19	9	20	
(j)	I feel that other students are friendly at this school.	23%	42%	14%	7%	14%	138
	I believe racial tension is not	42	46	16	10	22	
k)	a major problem at my school.	31%	34%	12%	7%	16%	136
	I believe cultural tension is	49	52	6	8	19	
(I)	not a major problem at my school.	37%	39%	4%	6%	14%	134
	I believe Lamar CISD holds	46	61	3	4	21	
m)	students to a high standard of behavior.	34%	45%	2%	3%	16%	135



	Illying						
		Strongly Agree	Agree	Disagree	Strongly Disagree	Don't Know	Total Responses
	If I tell a teacher or other adult that someone is bullying me,	53	55	9	7	13	
(a)	that person will do something to help.	39%	40%	7%	5%	9%	137
	Students here make it clear	32	41	23	15	26	
(b)	that bullying is not tolerated.	23%	30%	17%	11%	19%	137
	Teachers here make it clear	77	39	6	5	10	
(c)	that bullying is not tolerated.	56%	28%	4%	4%	7%	137
	If I tell a teacher or ot bullying me, that person v			39%	40%	7% 9% (N=137)
		will do somet	hing to help. ⁻		40%)% 17%		N=137) N=137)
	bullying me, that person v	will do somet t clear that bu	hing to help. ⁻ Illying is not tolerated. ⁻		0% 17%	11% 19% (
	bullying me, that person v Students here make it	will do somet t clear that bu	hing to help. Illying is not tolerated.	23% 30	0% 17%	11% 19% (N=137)
	bullying me, that person v Students here make it	will do somet t clear that bu	hing to help. Illying is not tolerated.	23% 30	0% 17%	11% 19% (N=137) N=137)





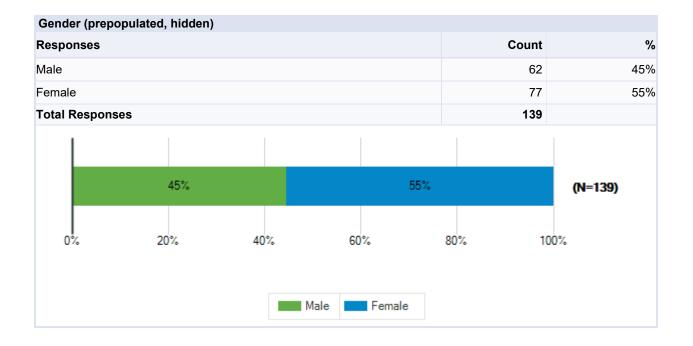


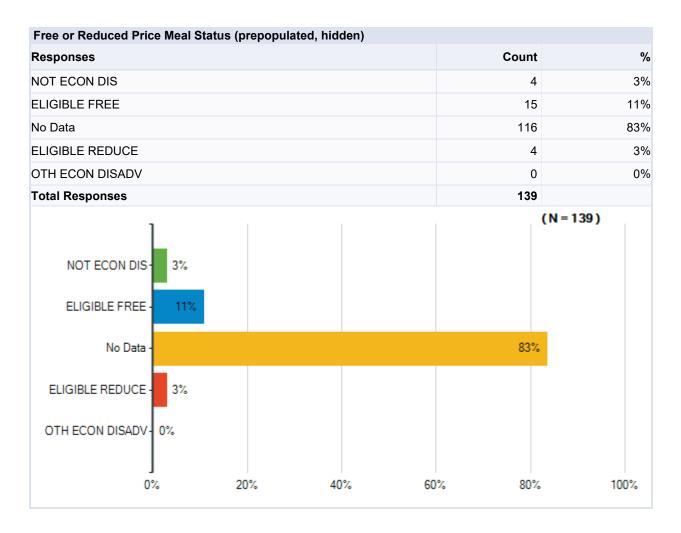
Ho	w strongly do you agree or c	disagree wit	h each of the	following sta	atements?		
		Strongly Agree	Agree	Disagree	Strongly Disagree	Don't Know	Total Response
		30	55	23	17	12	
a)	My school is kept clean.	22%	40%	17%	12%	9%	137
	My school is well-maintained,	42	65	12	6	12	
b)	with working air conditioning and heat, good lighting and well-kept grounds.	31%	47%	9%	4%	9%	137
		My school is	kept clean	22%	40% 17	% 12% 9% (N=137)
		My school is	keptclean	22%	40% 17	% 12% 9% (N=137)
	My school is well-ma conditioning and heat, go	aintained, with	working air nd well-kept -	22%	40% 17		N=137) N=137)
	My school is well-ma conditioning and heat, go	aintained, with	working air				
	My school is well-ma conditioning and heat, go	aintained, with	working air nd well-kept -				
	My school is well-ma conditioning and heat, go	aintained, with	working air nd well-kept -	31%			N=137)
	My school is well-ma conditioning and heat, go	aintained, with	working air nd well-kept - grounds.	31%	47%	9% 9% (N=137)

		Strongly Agree	Agree	Disagree	Strongly Disagree	Don't Know	Total Responses
	All students have equitable	45	69	2	2	19	
a)	access and opportunity to succeed.	33%	50%	1%	1%	14%	137
	The district distributes	28	60	4	0	45	
b)	resources equitably to all schools in the district.	20%	44%	3%	0%	33%	137
	The campus equitably	38	57	6	3	32	
c)	represents students and families of diverse backgrounds.	28%	42%	4%	2%	24%	136
		34	53	4	2	42	
d)	Curriculum materials are culturally diverse.	25%	39%	3%	1%	31%	135
						14% (N=137)
	The district distribute	s resources e schools i	quitably to all n the district.	20%	44%		N=137) N=137)
	The district distribute The campus equitably repres	schools i sents students	n the district. [–] and families	20%	44%	33% (N=137)
		schools i sents students	n the district. [–]			33% (
		schools i sents students of diverse b	n the district. and families ackgrounds.			33% (N=137)
	The campus equitably repres	schools i sents students of diverse b	n the district. and families ackgrounds.	28%	42%	33% (N=137) N=136)

•••	inking about your school, ho	w strongly	do you agree	e or disagree	with each of t	he following s	statements
		Strongly Agree	Agree	Disagree	Strongly Disagree	Don't Know	Total Respons
	School leaders and staff at	63	58	3	3	11	
a)	my school are welcoming to families of all cultures.	46%	42%	2%	2%	8%	138
	School leaders and staff at	59	50	2	2	25	
))	my school are welcoming to families of all economic backgrounds.	43%	36%	1%	1%	18%	138
	School leaders and staff at	62	53	5	2	16	
c)	my school are welcoming to families of all races/ethnicities.	45%	38%	4%	1%	12%	138
	School leaders and staff at	63	52	5	2	16	
d)	my school are welcoming to families of all religions.	46%	38%	4%	1%	12%	138
	School leaders and staff at	67	52	2	1	16	
e)	my school are welcoming to families who speak languages other than English.	49%	38%	1%	1%	12%	138
	School leaders and staff at my		elcoming to all cultures.	46%	42%	8% (N=138)
	School leaders and staff at my families of all			43%	36%	18% (N=138)
	School leaders and staff at my familie	school are w es of all races	elcoming to /ethnicities.	45%	38%	12% (N=138)
	School leaders and staff at my	school are w families of a	elcoming to all religions.	46%	38%	12% (N=138)
	School leaders and staff at my families who speak langu	school are w uages other th	elcoming to nan English.	49%	38%	12% (N=138)
			0%	20% 4	40% 60%	80% 100%	
			076	20/6		00% 100%	
	Strongly Agree	Agree	Disagre	Charles	gly Disagree	Don't Know	,

kesp	onses				Count	%
5					139	100%
6					0	0%
7					0	0%
5		0				0%
)					0	0%
0				0	0%	
1				0	0%	
2					0	0%
otal	Responses				139	
						(N = 139)
5-						100%
6-	0%					
7-	0%					
8-	0%					
9-	0%					
	0%					
10 -						
10 - 11 -	0%					
11-	0% 0%					

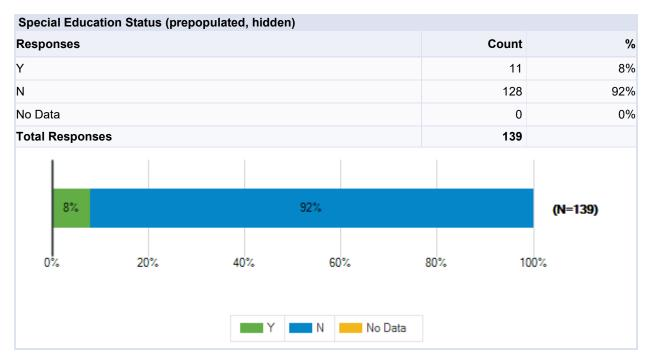


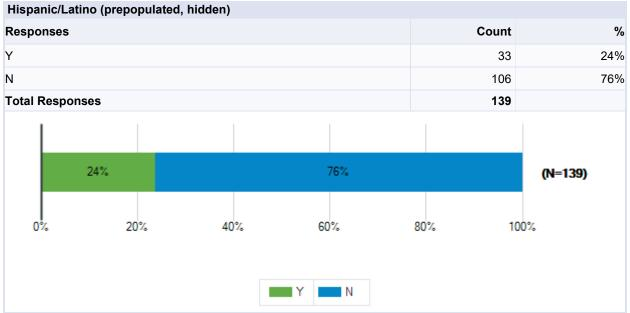


Language Spoken at Home(prepopulated, hidden)		
Responses	Count	%
AFRIKAANS	0	0%
AKAN	0	0%
ALBANIAN, TOSK	0	0%
AMHARIC	0	0%
ARABIC	5	4%
BALINESE	0	0%
BENGALI	0	0%
BOSNIAN	0	0%
BURMESE	0	0%
CAMBODIAN	0	0%
CANTONESE	1	1%
CEBUANO	0	0%
CHAOCHOW/TEOCHIU	0	0%
CHINESE	0	0%
CROATIAN	0	0%
CROW	0	0%
CZECH	0	0%
EFIK	0	0%
ENGLISH	92	66%
ESKIMO	0	0%
ESTONIAN	0	0%
ETHIOPIC	0	0%
EWE	0	0%
FARSI	0	0%
FINNISH	0	0%
FRENCH	0	0%
FUKIEN/HOKKIEN	0	0%
GERMAN	0	0%
GUJARATI	0	0%
HAINANESE	0	0%
HAITIAN-CREOLE	0	0%
НАККА	0	0%
HAUSA	0	0%
HEBREW	0	0%
HINDI	2	1%
HUNGARIAN	0	0%
IBO/IGBO	0	0%
ILONGGO	0	0%

22-23 Climate Survey		
INDONESIAN	0	0%
ITALIAN	0	0%
JAPANESE	0	0%
KACHE	0	0%
KONKANI	0	0%
KOREAN	0	0%
KRIO	1	1%
KURDISH	0	0%
LAOTIAN	0	0%
LINGALA	0	0%
LITHUANIAN	0	0%
LUGANDA	0	0%
MALAY	0	0%
MALAYALAM	1	1%
MANDARIN	3	2%
MANDE	0	0%
MARATHI	0	0%
NATIVE AMERICAN LANGUAGES	0	0%
NEPALI	0	0%
NORWEGIAN	0	0%
No Data	0	0%
ORIYA	0	0%
OTHER LANGUAGES	1	1%
PANJABI	0	0%
PASHTO	0	0%
PILIPINO	2	1%
POLISH	0	0%
PORTUGUESE	0	0%
RUSSIAN	0	0%
SAMOAN	0	0%
SERBIAN	0	0%
SHANGHAI	0	0%
SHONA	0	0%
SIKKIMESE	0	0%
SINDHI	0	0%
SINHALESE	1	1%
SOMALI	0	0%
SOTHO	0	0%
SPANISH	16	12%
SWAHILI	1	1%
SWEDISH	0	0%

TAIWANESE/FORMOSAN/MIN NAN	0	0%
TAMIL	0	0%
TELUGU	0	0%
THAI	0	0%
TIBETAN	0	0%
TIGRINYA	0	0%
TIWA	0	0%
TURKISH	0	0%
UKRAINIAN	0	0%
URDU	4	3%
VIETNAMESE	7	5%
YORUBA	2	1%
Total Responses	139	





Race/Ethnicity (prepopulated, hidden)		
Responses	Count	%
Vhite	55	40%
Asian	33	24%
American Indian or Alaskan Native	4	3%
Black or African American	45	32%
Native Hawaiian or Other Pacific Islander	2	1%
Fotal Responses	139	
White 40% Asian 24% American Indian or Alaskan Native 3% Black or African American 32% Native Hawaiian or Other Pacific Islander 1%		

